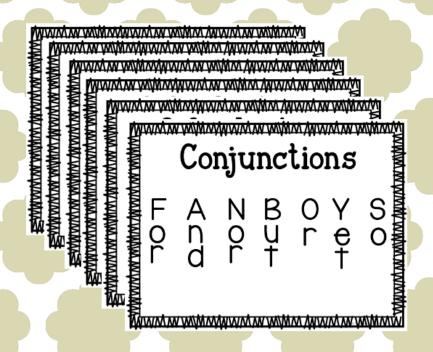
Sentence Type Ministration of the Control of the Co



Grades 4-6

Created by A Teachable Teacher



scroll to see more

Sentence Ty

Mini Unit

Simple, compound, & complex sentences

Posters & worksheets included

Great visuals for your classroom

600+ 5 star reviews









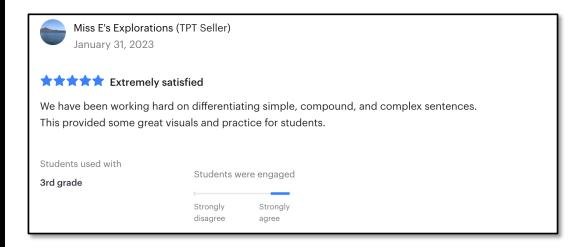


Sentence Types Included:

- **✓** Simple Sentence Type
- Compound Sentence Type
- Sentence Type

 Number of the control of the control
- Coordinating Conjunction Sentence Type
- ✓ Complex Sentence Type
- Subordinating Conjuntion Sentence Type





Students will:

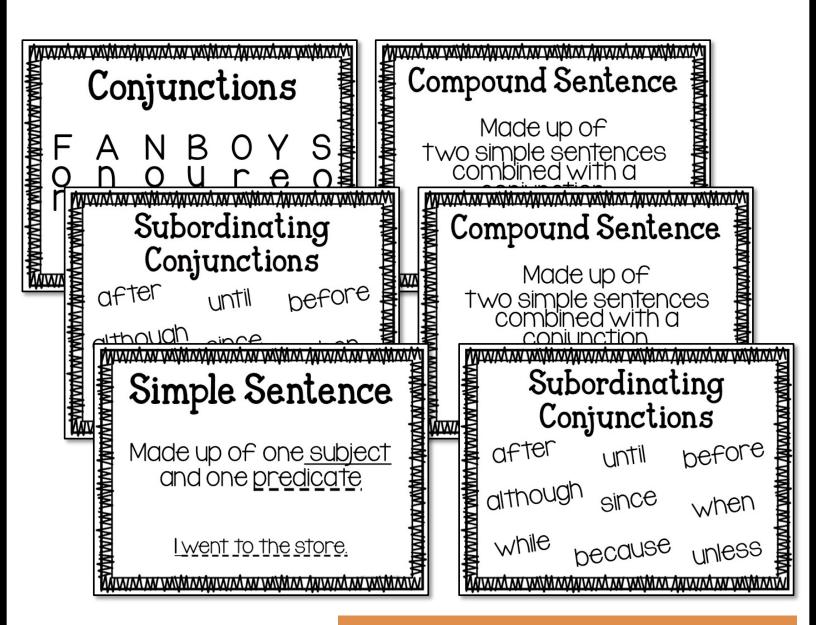
- \checkmark have visuals of each sentence type
- practice each sentence type



Sentence Type

Mini Unit

6 Mini Posters Included:





*Compoound sentence type shown with and without a comma, so that you can use the poster that aligns with your district.

Sentence Type

Mini Unit

5 Scaffolded Worksheets:

Name:		Name:		Name:	
Simple Sentences In the sentences below, circle the subject and underline the predicate.		Sentence Type Hunt Search through a book. Find and copy at least three sentences for each sentence type.		Compound Sentences Combine two simple sentences from below with a conjunction to create a compound sentence. Make your own for number five.	
1. We carve pumpkins during the fall. 2. The leaves change colors. 3. The weather changes from warm to cool. 4. Students can wear sweaters and jackets to school. 5. I drink hot chocolate in the morning. In the spaces below, write a simple sentence. Then go back and circle the subject and underline the predicate. 6		Compound Sentences Compound Sentences Complex Sentences		Fall is a great season. It comes at the end of the year. We carve pumpkins during the fall. The leaves change colors. The weather changes from warm to cool. Students can wear sweaters and jackets to school. I drink hot chocolate in the morning. I can stay warm. 1. 2. 3.	
10.	apples for homemade	ect and underline the predicate. conjunction. doordinating conjunction. , spring is my favorite season. can wear scarves. ens. ens. en green to red and orange. ther, I try to stay outside as essy, carving pumpkins is so en-flavored coffee. ple farm and my family picks apple sauce. e is really good but going apple eve. clothes, shopping for fall	Complex Se Combine a dependent clause and at complex sentence. Write it in the s Dependent Clause: Indepen 1. After we picked apples 1. my a 2. Although he was careful 2. he st 3. Because she ate apples 3. she was a she was a she and a she a	n independent clause to create a pace below. dent Clause: rm was sore. iill fell down. wasn't hungry for dinner. nom mashed them for applesauce re sharing with our friends.	# A Tomboh Tombor I



TEACHERS ARE RAVING!



Adrianna Smith (TPT Seller)

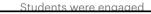
September 26, 2022

*** * Extremely satisfied

The worksheets included in this resource are absolutely amazing! My students loved creating the sentences and it was super interactive. It didn't take more than 5 minutes to complete one worksheet but the kiddos learned a lot and loved it.

Students used with

4th grade





*** Extremely satisfied

This is exactly what I was looking for! I am a new replacement teacher in this position and the kids were struggling a bit; this activity allowed me to assist with getting a firmer foundation where needed. Thank you!!!

Students used with

7th grade

Primarily students with learning difficulties

Students were engaged

Strongly Strongly disagree agree



Rob

July 22, 2021

**** Extremely satisfied

I loved this resource! I really appreciated the posters too! My students were engaged and learned these skills with better ease compared to using other resources!


Students used with

3rd grade

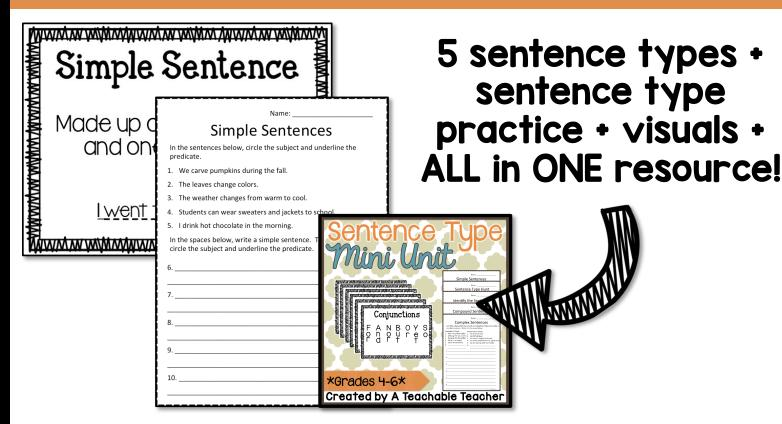
Students were engaged

Strongly Strongly disagree agree





The ONLY sentence type mini unit you'll need!



NO PREP!

Everything you need for students to practice different sentence types!

	Name:				
	Compound Sentences Combine two simple sentences from below with a conjunction to create a compound sentence. Make your own for number five.				
Name: Identify the Senten	pkins during the fall.				
If it is a simple sentence : circle the subject and under It if is a compound sentence : circle the conjunction. If it is a complex sentence : square the subordinating	m.				
1. After the season of fall, spring is my	r favorite season.				
2. I can wear boots and I can wear sca	rves.				
————— 3. The pumpkin patch opens.	———				
4. The leaves change from green to re	d and orange.				
5. Because I love fall weather, I try to	stay outside as				
much as I can.					
————— 6. While it can get very messy, carving much fun!	g pumpkins is so				
7. Starbucks sells pumpkin-flavored co	offee.				
————— 8. My family visits the apple farm and	My family visits the apple farm and my family picks				
apples for homemade apple sauce.					
9. Homemade applesauce is really goo	Homemade applesauce is really good but going apple				

O. Although I have warm clothes, shopping for fall

clothes is so much fun!





Frequently Asked Questions

Does this resource come with an answer key?

This resource does NOT come with an answer key.

What grade is this resource targeted for?

The grade level depends on when your district teaches sentence types. I would recommend grades 3^{rd} - 7^{th} .

Do you have a PDF online version of these materials for online teachers?

This unit is NOT available in an online format.

Is this resource available in a PowerPoint format for whole class teaching?

This unit is available in a PDF format only, but could be displayed to the whole class if you prefer.

