

10 passages with questions

Created by A Teachable Teacher



scroll to see more

Leveled READIN LEVEL G

10 passages with comprehension questions!

Great resource for small group, whole group, and independent work!

Printable AND Digital version for each passage!

NO PREP!












Each Passage Includes:

Complexity - uses sight words and different phonics skills to create an engaging passage that holds students' interest



- √ Fluency three happy faces for students
 to color each time they read
- Comprehension multiple choice and open ended questions to allow students to refer back to the text for the answers.
- Student-friendly graphics appropriate graphics (clip art and real world pictures)

Reading Skills Covered:




fiction/nonfiction



build fluency



reading comprehension





Paired Passages


for every single level

Fiction Passages



The Garden Name

Brent and Lace planted seeds in their garden. Brent's seed was growing. A little green sprout was coming out of the ground. Lace's plant did not look like it was growing. "I'm sad," Lace told Brent. "My plant is not growing." "Let's make sure that your plant is getting what it needs," said Brent. "I see that your seed is in the soil. I can also see that your seed is in the sun. Are you giving your seed water?"



Yes," said Lace." I water it every day." A few days passed, and Brent's plant was bigger. It even had a bud on it. Lace's plant only had one little sprout. "That's it?" asked Lace. Lace went to her mom. "Mom, Brent's plant has a bud on it. Mine only has one little sprout!" she cried. "Lace, what kind of seed did you plant?" asked Mom. "Brent planted a tomato seed. I planted a carrot seed." said Lace. "Then I need to show you something!" said Mom. She pulled up Lace's sprout. Under the little sprout was a carrot! Lace's plant was growing under the soil. "My plant is growing!" said Lace. She was so happy.

- (1) Why did it look like Brent's plant was growing faster than Lace's plant?
- What was Lace's problem? O Brent was mean. O Her plant wasn't growing.

Nonfiction Passages



<u>Seeds</u>

Name

Vocabulary

Ohealthy Ohumans Oroast


A seed is part of a plant. There are many things that we can do with seeds. First, we can plant seeds. If we give the seeds what they need, they will grow into plants. Seeds need water, soil, and sunlight to grow. When a seed grows, it gets



roots. Then the seed will turn into a plant. Some seeds can be eaten. Have you ever had sunflower seeds or pumpkin seeds? You can roast them in the oven and add salt. They taste very good. Many seeds are healthy, too. Humans are not the only ones who like to eat seeds. Birds also like to eat seeds. You can put a mix of seeds into a bird feeder. The birds will come and eat the seeds. Finally, some seeds are used to make butter. Did you know peanuts are seeds? Peanut butter is made from peanuts. Roast, press, and blend peanuts to make peanut butter. Peanut butter is a healthy snack. Clearly, seeds can be used in many ways. 🔘 🔘 🔘

- (1) What are two things you can do with seeds?
- Which do plants not need?
- O sun O water O birds O soil


teachable to the teachable



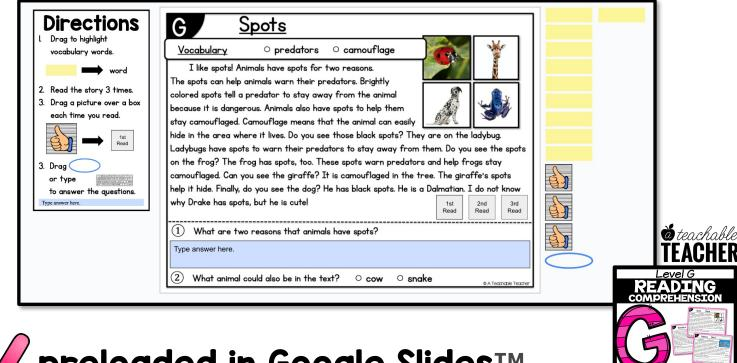
TWO FORMATS

for every single passage

l - printable pdfs



2 - digital files



Created by A Teachable Teacher



Leveled READING

LEVEL G

PDF Verison

Level referenced in the top left corner of every page Vocabulary words provided for nonfiction text only

Clip art (real world pictures for nonfiction text)

G

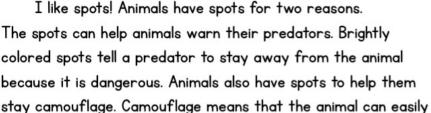
<u>Spots</u>

Name



O predators

O camouflage







hide in the area where it lives. Do you see those black spots? They are on the ladybug. Ladybugs have spots to warn their predators to stay away from them. Do you see the spots on the frog? The frog has spots, too. These spots warn predators and help frogs stay camouflaged. Can you see the giraffe? It is camouflaged in the tree. The giraffe's spots help it hide. Finally, do you see the dog? He has black spots. He is a Dalmatian. I do not know why Drake has spots, but he is cute!

(1) What are two reasons that animals have spots?



TEACHER

What animal could also be in the text?



O snake

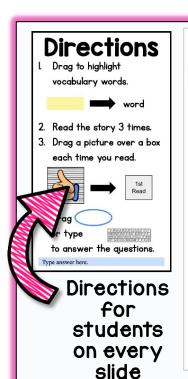
© A Teachable Teacher

Multiple choice and open ended questions require students to refer to the text to answer the question.

Students build fluency by reading the passages multiple times. Students color a happy face each time they read!

Leveled READING LEVEL G Digital Verison

Leveled skill in the corner for easy reference Draggable highlighting strips for students to highlight the vocabulary in the story (nonfiction only)



Spots Vocabulary predators camouflage I like spots! Animals have spots for two reasons. The spots can help animals warn their predators. Brightly colored spots tell a predator to stay away from the animal because it is dangerous. Animals also have spots to help them stay camouflaged. Camouflage means that the animal can easily hide in the area where it lives. Do you see those black spots? They are on the ladybug. Ladybugs have spots to warn their predators to stay away from them. Do you see the spots on the frog? The frog has spots, too. These spots warn predators and help frogs stay camouflaged. Can you see the giraffe? It is camouflaged in the tree. The giraffe's spots help it hide. Finally, do you see the dog? He has black spots. He is a Dalmatian. I do not know why Drake has spots, but he is cute! What are two reasons that animals have spots? Type answer here.

snake

What animal could also be in the text

Multiple choice and open ended questions require students to refer to the text to answer the question.

Draggable circles for students to answer the text based questions.

es o ct

Draggable

thumbs

for

students

to track

each time

they read

the story



TEACHERS ARE RAVING!



molly B.

August 14, 2023



I have serveral different levels of these. They are perfect for small guided reading groups and can be sent home for practice. The stories are appropriately leveled and engaging to my students.

Students used

2nd grade

Victoria S.

August 8, 2023

*** Extremely satisfied

Very engaging texts. I have students that are belowthe 3rd grade reading level. These texts were great and helped my students move up reading levels.

Students used with

3rd grade

Students were engaged

Strongly Strongly disagree agree



Carolyп ь.

May 14, 2023

*** * * Extremely satisfied


This was a great resource! I used this as an advanced resource for students that are already able to read. This resource helped challenge those students with their reading comprehension skills.

Students used with


Students were engaged

Strongly Strongly disagree agree






STOP the SEARCH for LEVELED passages!




NO PREP needed!

Level G fiction
AND
nonfiction
- Just
print and
go!







Frequently Asked Questions

Are these passages available anywhere else?

These are original passages. You will ONLY find them in the individual packets and the Leveled Reading Comprehension BUNDLES.

Can I get these with UK/Australian spelling?

These currently do not come in UK/Australian spelling.

Do you have a PDF online version of these materials for online teachers?

YES!! These passages have been preloaded into Google slides for you! You can print or use them digitally!

I bought one of the individual packets, and now I want the bundle. Can I get a discount? TpT does not allow sellers to process refunds. However, they will refund you if you buy both. After buying the bundle, email them and ask for the individual item to be refunded. support@teacherspayteachers.com





_evel

of **Passages**

Level AA	10
Level A	10
Level B	10
Level C	10
Level D	10
Level E	10
Level F	10
Level G	10
Level H	10
Level I	IO

Bundle TOTALS (100 passages

Click HERE for the