



scroll to see more

## New Year

Mini Flip Book

FREE yearly updates!

Low prep and EASY to assemble!

Directions and goal prompts included!

Loved by teachers, parents, & students!











#### Goal Categories Included:















\*\*\* \* \* \* Extremely satisfied

My students were so engaged due to its lovely design and activities. The story was also very interesting they had so much fun with the after-reading activities too!



Kindness Goal

#### Differentiate with:

3 different writing line styles

easily layer pages for longer writing





































### New Yedr Mini Flip Book



3 writing line options!



# Mini Flip Book

Easy to follow directions included!

### Directions for Assembl

These flipbooks are created two-to-a-page. That means HALF the prep. © Following the directions below will equal TWO mini books, so remember to make HALF as many copies as you need!



Copy the "New Year New Me" page and the "Kindness Goal" page back to back. Make sure that the "Kindness Goal" page is upside down as pictured.



Copy the "School Goal" page and the "Friendship Goal" page back to back. Make sure that the "Friendship Goal" page is upside down as pictured.



Copy the "Health Goal" page and the "Family Goal" page back to back. Make sure that the "Family Goal" page is upside down as pictured.



Layer the pages (which have been copied doublesided) as shown below.



Fold the top of the stack forward until the "Health Goal" page aligns on top of the "Family Goal" page.

step-by-step directions for easy assembly

### Directions for Assembly

Now your flipbook should look like this.



Staple 4 times across the top.



Use a paper utter to cut raight wn the niddle.





#### Extra Tips

u do not need to print uble-sided, you just need to ake your copies double-sided. Be sure to choose the correct "line" (or no line) options before printing. [See page 7] I have included a "Goals Brainstorming" page. I encourage you to brainstorm with your students, but ncluded this page in case you vant to send this home as a vinter break project.

- Depending on the age of your students, you might want to focus on one goal/page per day. You will finish in one week.
- Encourage students to display their flipbook at home as a reminder of their goals. 3



### New Yedr Mini Flip Book

Goal ideas for every goal category!

#### **Goals Brainstorm**

Here are a few goal ideas to get the brainstorm going! ©

School Goal	<ul> <li>Read minutes a day</li> <li>Practice addition/multiplication facts minutes a day.</li> <li>Practice printing/handwriting minutes a day.</li> <li>Remember to bring my library book to school each week.</li> </ul>
Health Goal	<ul> <li>I will choose more vegetables in the cafeteria.</li> <li>I will drink water instead of</li> <li>If your school participates, students can include their 100 Mile Club goal in this section. ©</li> </ul>
Family Goal	<ul> <li>Help my [family member] make their bed on Saturdays.</li> <li>I will do an extra chore each week just to be nice.</li> <li>I will write an [email/letter/text] to [family member] each week.</li> </ul>
Friendship Goal	<ul> <li>Make one new friend from [teacher]'s class.</li> <li>Befriend [name] on my [sport] team.</li> <li>I will say sorry to [name] and be friends again.</li> </ul>
Kindness Goal	Give one person an extra compliment each week.  Once a week, I will help [school staff member] at recess.

**é** teachable **TEACHE** 

© A Teachable Teacher

Make and give one thank you card each week.

### New Yedr Mini Flip Book

students will write and illustrate each goal under the flaps



finished product



See it in action!





### TEACHERS ARE RAVING!



Born to Fly (TPT Seller)

August 16, 2021



\*\*\* \* Extremely satisfied

This was just what I was looking for! I will use this again next year.

Student

1st grad



Nicole P.

February 6, 2023



\*\*\* Extremely satisfied

My students loved this resource! They were thoroughly engaged and were able to build on their skillst

Students used with

Grade not selected

Primarily students with mild to severe disabilities

Students were engaged

Strongly disagree Strongly agree



Karen Lyles (TPT Seller)

August 9, 2022



My students loved this resource. Easy to follow and use in the classroom. Thank you


Students used with

1st grade

Students were engaged

Strongly Strongly disagree agree



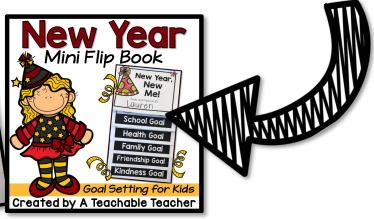


#### PERFECT for NEW YEAR goal setting!

The PERFECT way to bring goal setting to your classroom!



Goal setting + writing + engaging way to start your New Year off right!

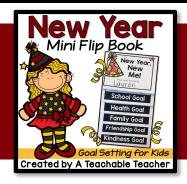


### EASY to assemble!

Use year after year with free YEARLY updates!







## Frequently Asked Questions

Is this an editable PDF?

No, this resource is not editable.

Does this resource get updated yearly with the new year? YES!! Purchase this resource once and I update it yearly with the new year. Then you just redownload this resource for the new year!

Do you have a PDF online version of these materials for online teachers?

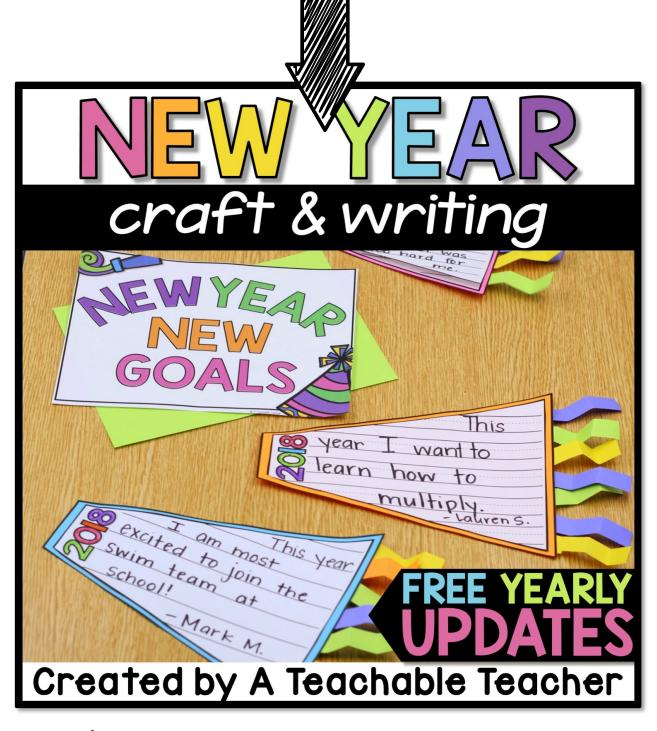
These pages are available in a PDF only format.

Are there writing prompts included to help my students?

YES!! There is a list of writing prompts to help students brainstorm included in the PDF.



# Looking for more New Year goal setting? Check out the New Year Craft & Writing Resource below!





(Click on the image above to see this amazing product!)