
# Valentine's Day PHONICS WORKSHEETS



blends edition

Created By A Teachable Teacher

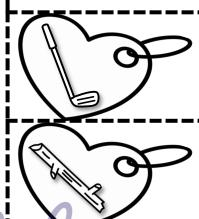


s blend

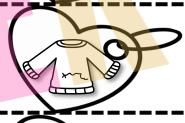
I blend

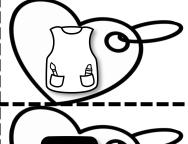






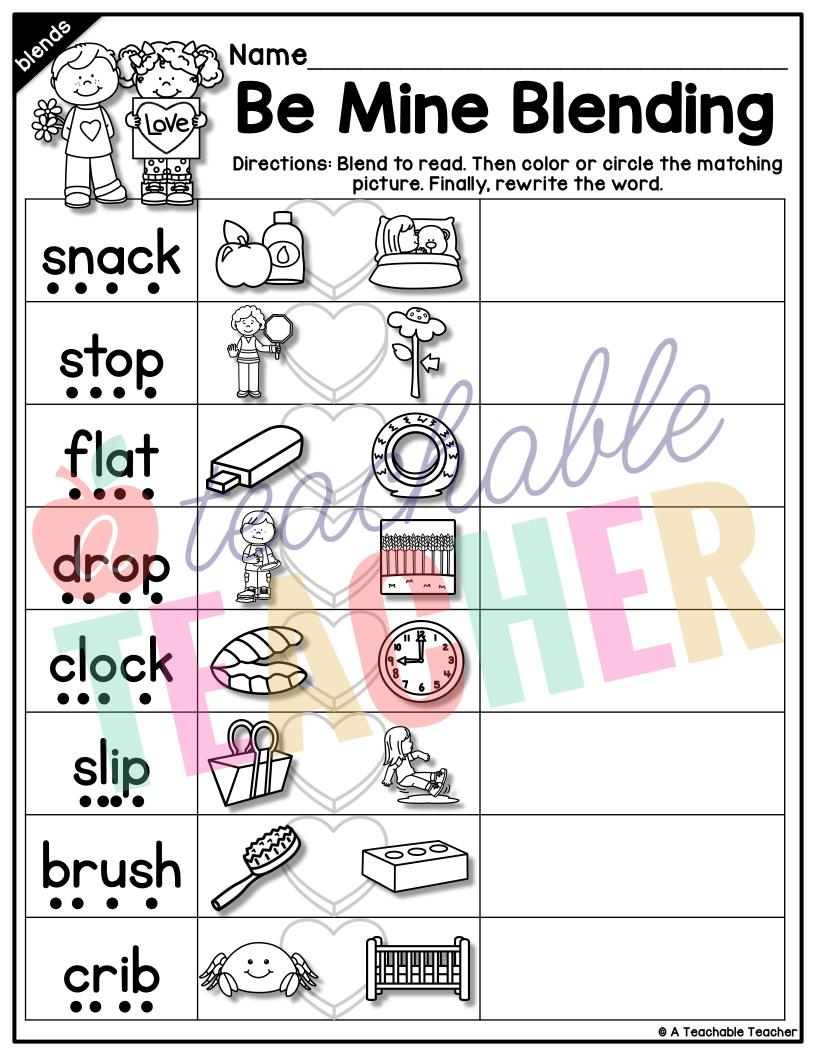








clipart key club, glad, snag, black, smock, stick, plum






Name څ

## Crafty Blends

Directions: Look at the pictures in each row. Cross out the picture that does not have the same beginning blend. After, write the words in each blend column.

sp		
sn		
st		
sm		

sp	sn	st	sm
Spot			



Name\_

#### **Smitten Sounds**

Directions: Look at the picture. Say the picture. Then circle the right sounds to match. Finally, write the word.

	w w				
	Ъ		u	ch	
	d	p	0	ck	
	Z	n	i	p)	
	S	m	a )	Ь	ave
	7	w	Va	sh	
	S	r	u	th	
	S	f	i	m	
	Z	+	е	n	
	†	r	0	ch	
	1	W	а	ck	
	b	l	е	m	
	p	r	u	n	Ø A Teachable Teache

lends

Name


## Love Bug Blends


Directions: Read the picture. Then color according to the blend sound.

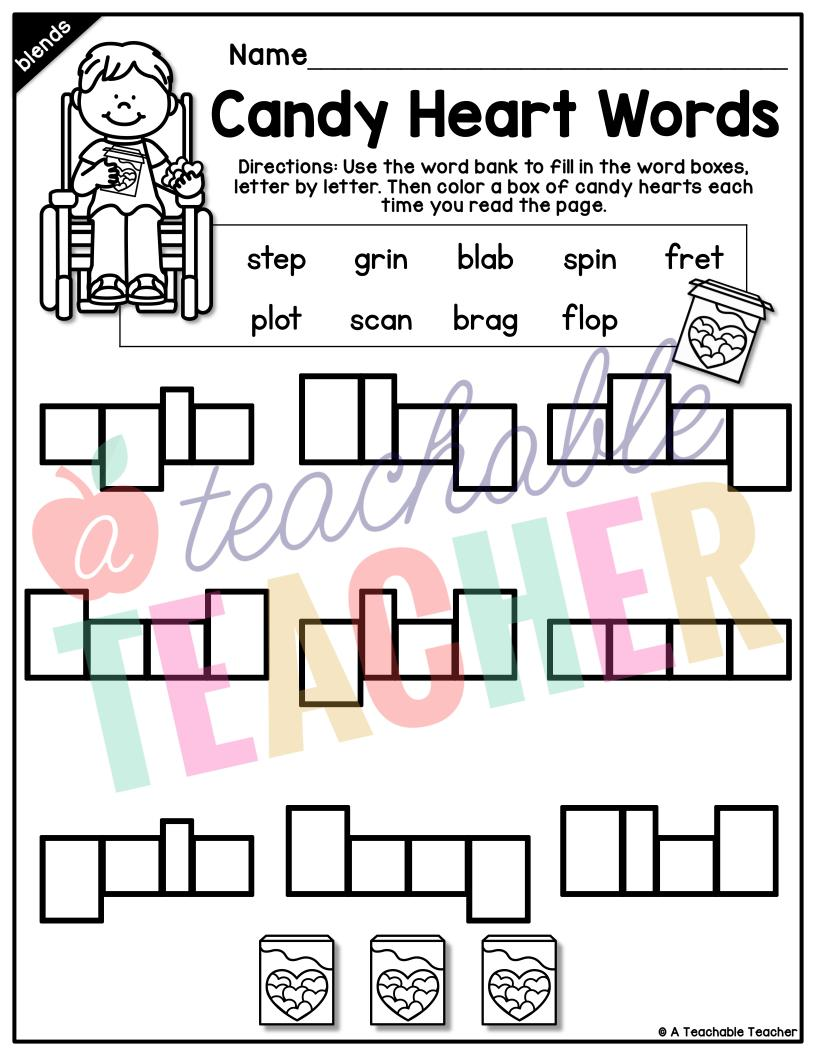
l blends - purple

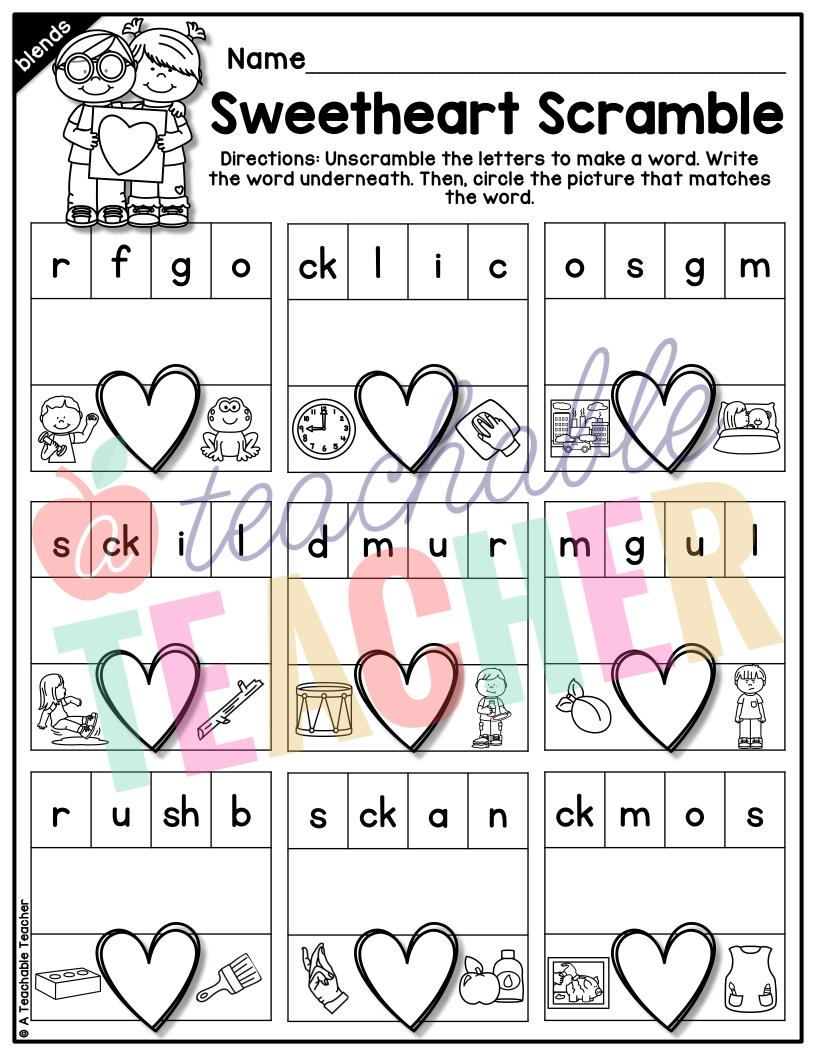
r blends - pink

s blends - red










Jends E	Name	
	Sweet Sentenc	es
	Directions: Look at the picture. Read the sentences. Color to of chocolate next to the sentence that matches the picture the whole page three times. Color a box of chocolate you read.	re. Then,
	Brit can stack them up.	
	He will <u>trip</u> over his <u>black</u> <u>block</u> .	
	Pat is glad to have a new sled.	
	Smith will drop that in his bag.	
	Sam has a <u>flag</u> on a <u>stick</u> .	
	She can make a <u>fresh</u> <u>snack</u> .	
	There is a <u>clock</u> by <u>Brad</u> .	
	She will grab her drum.	
	© A Tec	ichable Teache

He will not crush them as he does this.



Then Brock will slip each flower in its spot.

Brock will put the flowers in his truck.



Then drop his flower delivery off!

But first, he must clip the fresh flowers.



Brock has a flower delivery to make.

# Flower Delivery



Read by:

Color a flower each time you read the story.





