

THE TRAIL-READY MONSTER

The Invader is the only mobility scooter specifically designed to overcome the most challenging trails. Forget regular pavements and roads, the All-Wheel Drive setup will empower you to tackle gravel, dirt tracks, sand and even snow!

We have yet to discover any surface that is off limits.


A specialist battery setup enables a range of up to 30 miles. If you are looking for an awesome 3 Wheeled Scooter – look no further! **No more compromises** – The Invader supports you to enjoy the outdoors just as mother nature intended. Achieve balanced speed and the ultimate ruggedness that is bound to turn heads when you fly by.

Think you have already encountered the ultimate off-road mobility scooter? Think again.

PRODUCT FEATURES



Feel The Road Controls

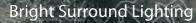


Super Grip Tyres



Off-Road Ready Seating







Hydraulic Braking System



Monster Shock Absorbers







Modern Digital Display



BECOME LIMITLESS

Conquer any territory and experience the off-road thrill of your life.

C_3

0.00

DIRT TRACK

Working on muddy tracks or open fields? Glide through the dirt and effortlessly trek across your land.

FOREST

Contraction of the local division of the loc

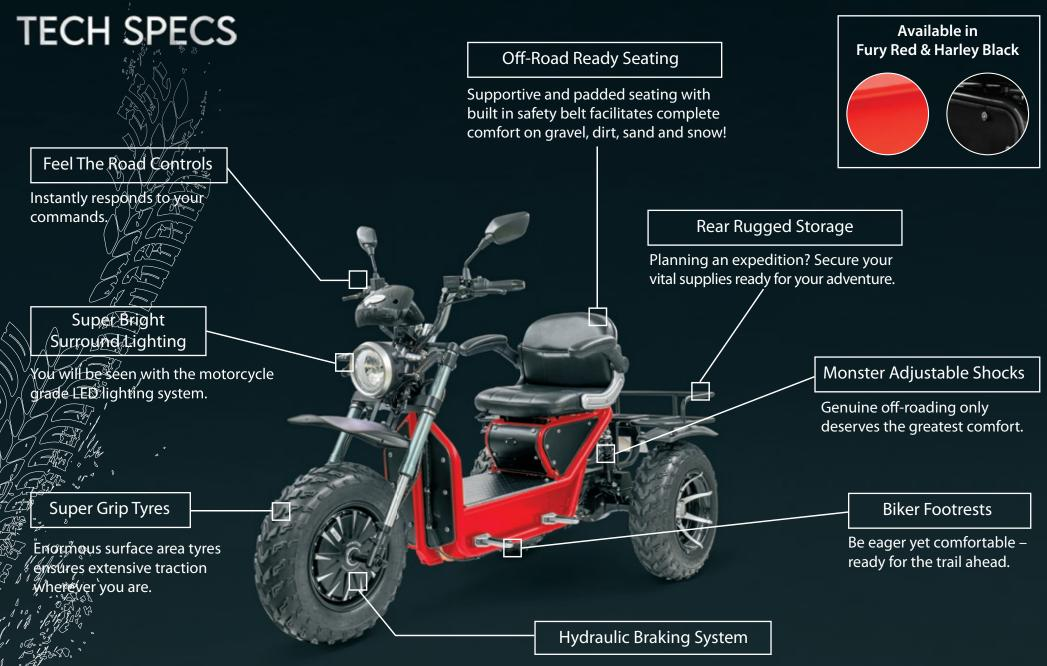
Camping or caravanning in the wilderness? Explore the British outback once and for all.

SNOW

Expecting a blizzard? You'll never be stuck indoors ever again. Chomp through the snow safely in no time at all.

SAND

Missing the seaside with family & friends? Trek along the coastline and relish that fresh sea breeze.



Rapidly and reliably tame your speed.

INVADER TECHNICAL SPECIFICATIONS			
Class	3	Speed Modes	4mph, 8mph
Motor	Rear & All-Wheel Drive Modes Front – 1500W Rated Rear – 1200W Rated Dual – 2700W Peak	Range ¹	30 miles
		Batteries	60V 32Ah SLA
Brakes	Dual Hydraulic Brakes		
Weight Capacity	150kg / 24 stone		
Ground Clearance	170mm (unloaded)	Length	2000mm
Height	1150mm		
Width ²	845mm		
Tyres	Front - 21″ x 7″ x 10″ // Rear -23″ x 7″ x 10″		
Maximum Slope	25 degrees		
Seat Back Height	340mm	Seat Width	475mm

1 Range may vary with battery charge/condition/option, terrain type, tyre condition & vehicle loading. 2 Alternative width configurations available.



INTRODUCING THE INVADER XTREME

If you need even more pulling power, then look no further!

Since its launch in 2021, the Invader has carved out its own fame in the countryside. With the Xtreme you can now achieve formidable torque with unrestricted speeds of up to 22mph and the torque heavy, all-wheel drive mode.

It's time to get serious. For the ultimate thrill around your field or estate, throw away those dirty overalls and grab your clean leathers for some intense riding.

Speed Modes	Range	
4mph, 8mph, 22mph	Standard – 20 miles Lithium Upgrade – 40 miles	
All other specifications are identical to the standard Invader.		

To drive on public highways, you will need a driving licence, road tax and a valid insurance policy.





Supercharge your life...

Everything we do is to maximise your freedom!

Satisfy your thrill-seeking nature with the Invader – yet another mobility innovation from Scooterpac.

What a brilliant bit of kit!

We can now both independently experience our treasured local area in complete style – it is so much more than a mobility scooter.

Terry & Owen, Isle of Wight

))

Life without limits

"

Feed your appetite for true adventure, take the leap of faith, and eliminate the limits of travel once . and for all, with the land challenge crushing, Invader.

Order your Invader! Speak to your dealer today.



© 0330 124 1733

☑ info@scooterpac.com

www.scooterpac.com