

LFPC12-135



LITHIUM IRON PHOSPHATE BATTERY

PERFORMANCE

- o Long Cycle Life>2000cycles @100% DOD.
- o High Density, High Discharge Current, High Temperature Range.
- o Light Weight, Maintenance Free.
- o Fast Charging.
- o Environment Friendly.

FEATURES

- o Lithium Iron Phosphate (LiFePO4)
- Integrated Battery Management System(BMS)
- o BMS with Intelligent Cell Balancing
- Sealed ABS Plastic Housing
- o Bluetooth.

BATTERY DATA SHEET

Electrical Parameters	
Nominal Voltage	12.8V
Rated Capacity	135Ah
Energy	1728Wh
Resistance	≤20m Ω
Efficiency	99%
Cycle Life	>2000cycles @1C,100% DOD
Self Discharge	2% per Month
Max. Battery connected in Series	4PCS
Max. Battery connected in Parallel	20PCS

Discharge Parameters	
Continuous Discharge Current	150A
Peak Discharge Current	450A(5 seconds)
Recommended Volt. Disconnect	10V
BMS Discharge Cut-off Voltage	8V
Reconnect Voltage	9.2V
Short Circuit Protection	200~600 us

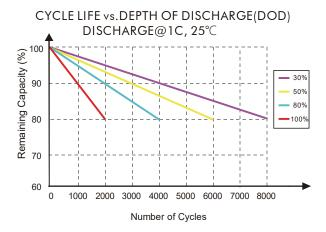
Compliance Certificate		
Certifications	UL1642(CELL)	
	CE	
	IEC62133 & CB	
	KC	
	BIS	
Shipping Classification	UN3480, Class 9, UN38.3	

Mechanical Parameters		
Dimension(L x W x H)	330 x 173 x 212 mm	
	12.99 x 6.81 x 8.35"	
Weight	15.2kg(33.44lbs)	
Terminal Type	M8	
Battery Housing	ABS, UL-94 V-0	
Housing Protection	IP65	
Cell Type-Chemistry	LiFePO4 Cylindrical Cell	

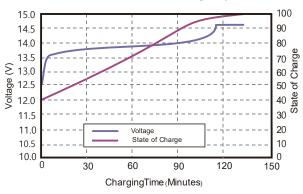
Charge Parameters		
Charge Method	CC-CV	
Charge Voltage	14.4~14.8V	
Recommended Float Voltage	13.8V	
Recommended Charge Current	67.5A	
Maximum Charge Current	150A	
BMS Charge Cut-off Voltage	15.6V	

Temperature Parameters	
Discharge Temperature	-20 to 60℃ (-4 to 140°F)
Charge Temperature	0 to 45°C (32 to 113°F)
Storage Temperature	-25 to 60°C(-13 to 140°F)
BMS Low Temperature Cut-off	-10°C(14°F)
BMS Low Temperature Turn-On	0°C (32°F)
BMS High Temperature Cut-off	65°C(176°F)
BMS High Temperature Turn-On	45°C (113°F)

Email: batteries@superstart.com.au



STATE OF CHARGE CURVE @1C, 25℃



Battery Dimension M8 - 1.0x 8mm Threaded Hole



View live data with the intelligent Fusion Lithium Bluetooth 4.0 BLE technology.

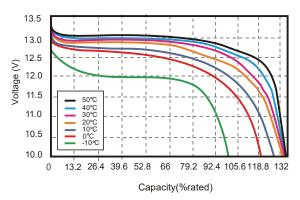
Find the identification code on top of Fusion Lithium battery. Open the Fusion Lithium App and click relevant code to connect.

- Access your BMS independently with multiple batteries
- Monitor the status of your lithium battery: State Of Charge (SOC), Temperature, charging or discharging current, etc
- Track the Cycle Life of your Lithium Battery
- Assess what protections have been triggered

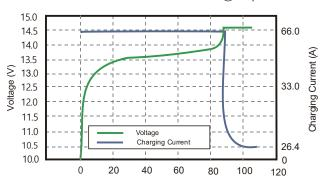




DISCHARGE CAPACITY at VARIOUS TEMPERATURES DISCHARGE @1C, 25°C



CHARGING CHARACTERISTICS @1C, 25°C



Battery Applications

- + Marine (House Batteries)
- + RV (Camping / Automotive)
- + Data Center UPS
- + Telecom Backup Power
- + Military Power Supply
- + Solar Energy Storage System
- + Solar Street LED Lightings
- + Autonomously Guided Vehicles (AGVs)
- + Industrial Robotics & Handling Equipment
- + Floor Cleaning Machines
- + Power Tools, Lawn Mower
- + Electric Bike & Motorcycles
- + Electric Mobilities (E-scooters / Wheelchair)
- + Golf Trolley & Golf Carts
- + Medical Devices
- + Electric Boats
- + Passenger Vehicles



















