
nood co.




Stands.

20 - 21 BASIN RANGE

21 sink designs, 14 colours, 1 modular system. Endless possibilities.



ROUND BASINS	PAGE NO
Prism Basin, Circle	8
Stepp Basin, Circle	10
Bowl Basin	12
Funl Basin	14
Tubb Basin	16
Hoop Basin	18
Bowl Basin, Two Tone	20
OVAL BASINS	PAGE NO
Pill Basin	22
SQUARE BASINS	PAGE NO
Cube Basin	24
Vesl Basin, Square	26
RECTANGLE BASINS	PAGE NO
Prism Basin, Rectangle	28
Stepp Basin, Rectangle	30
Vesl Basin, Rectangle	32
Box Basin	34
Box Basin, Two Tone	36
ADDITIONAL INFO	PAGE NO
Assembly	37
Concrete, a true picture	39
Maintenance	40
Packaging and Transport	41
Nood Co Concrete Composition	41
Meet The Team	42



PICTURED: PRISM RECTANGLE BASIN STAND BASIN: POWDER BLUE | TRAY: IVORY

PICTURED: PILL BASIN STAND BASIN: BLUSH PINK TRAY: MUSK



modular system; maximum flexibility

Nood's goal is to elevate concrete into the finest heights of bathroom design. In keeping with this, we welcome our 2020-21 stand range.

With an extensive offering of 21 stand designs and 14 colour options, Nood introduce the most comprehensive pedestal basin range on the planet. Each basin features a sturdy, proportioned, beautifully powder-coated frame, customised concrete tray and of course, the signature Nood Co basin.

Comprised from the finest concrete on the planet and uniquely sealed for real world use, the Nood range of stand basins will surpass all expectations from design to delivery.

A new consciousness in concrete is here.

21 sinks 14 coloui

pos:

rs

endless sibilities.









A favourite at Nood Co, the alluring Prism Basin is a concrete sink featuring an elegant chamfered edge with a breathtaking high strength finish.

DIMENSIONS

D400mm x H115mm (D15.7in x H4.5in)*

Chamfer L40mm (1.5in)*

Side Wall L70mm (2.7in)*

TOTAL STAND H870mm (H34.2in)*

WEIGHT

BASIN 10kg* (22lb) TOTAL STAND 20kg (44lb)*

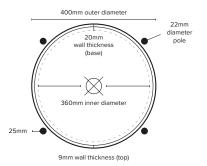
WASTE REQUIRED

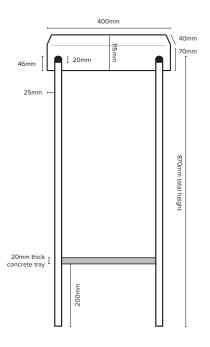
Suits standard 32mm (11/4in)

THICKNESS

BASIN WALL 10mm (0.39in)
POLE 22mm (0.86mm)

SEALER





^{*} Measurements and weights are approximate.

Waste not provided by Nood Co. Colours may vary.

Warranty / Packaging / Maintenance / Assembly Instructions can be found at rear of catalogue.









The Stepp Basin in Circle is a designer's dream. A two-toned palette and elegant curves create a high-end, contemporary masterpiece with this concrete sink.

DIMENSIONS

D400mm x H115mm (D15.7in x H4.5in)*

TOTAL STAND H870mm (H34.2in)*

WEIGHT

BASIN 10kg (22lb)*
TOTAL STAND 20kg (44lb)*

WASTE REQUIRED

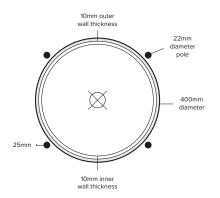
Suits standard 32mm (11/4in)

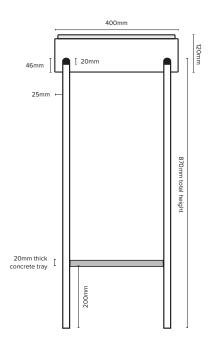
THICKNESS

 $^{\text{BASIN WALL}}$ 10mm top (0.39in), 20mm base (0.78in)

^{POLE} 22mm (0.86mm)

SEALER





^{*} Measurements and weights are approximate.

Waste not provided by Nood Co. Colours may vary.

Warranty / Packaging / Maintenance / Assembly Instructions can be found at rear of catalogue.









The Bowl Basin is feminine and refined.

Dainty curves and soft pastels fuse together as this modest sink heroes your bathroom.

DIMENSIONS

BASIN D400mm x H115mm (D15.7in x H4.5in)*
TOTAL STAND H870mm (H34.2in)*

WEIGHT

10kg (22lb)* TOTAL STAND 20kg (44lb)*

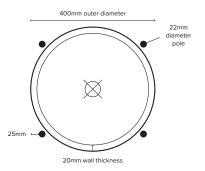
WASTE REQUIRED

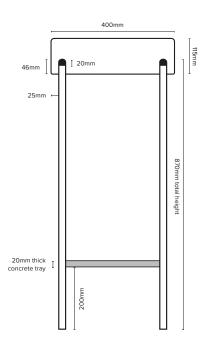
Suits standard 32mm (11/4in)

THICKNESS

20mm (0.78in) POLE 22mm (0.86in)

SEALER





^{*} Measurements and weights are approximate.

Waste not provided by Nood Co. Colours may vary.

Warranty / Packaging / Maintenance / Assembly Instructions can be found at rear of catalogue.









The Funl concrete basin has gorgeous angled walls that funnel down to a squared base to create an elegant bathroom masterpiece.

DIMENSIONS

Base D400mm, Top D355mm, H115mm

(Base D15.7in, Top D13.9in, H4.5in)*

TOTAL STAND H870mm (H34.2in)*

WEIGHT

10kg (22lb)*

TOTAL STAND 20kg (44lb)*

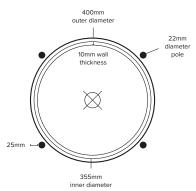
WASTE REQUIRED

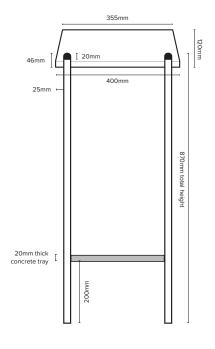
Suits standard 32mm (11/4in)

THICKNESS

BASIN WALL 10mm (0.39in)
POLE 22mm (0.86mm)

SEALER





^{*} Measurements and weights are approximate.

Waste not provided by Nood Co. Colours may vary.

Warranty / Packaging / Maintenance / Assembly Instructions can be found at rear of catalogue.









Cute and podgy, the curvy Tubb Basin features a bathtub style rim and and the modernistic charm of the 1950s. A design for the true creatives.

DIMENSIONS

Internal D360mm (D14.1in)*

External D420mm (D16.5in)*

H115mm (H4.5in)*

TOTAL STAND H870mm (H34.2in)*

WEIGHT

10kg (22lb)*

TOTAL STAND 20kg (44lb)*

WASTE REQUIRED

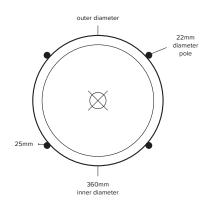
Suits standard 32mm (11/4in)

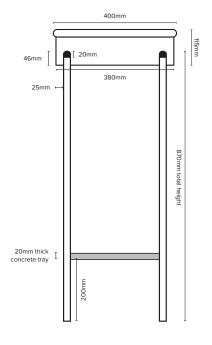
THICKNESS

BASIN WALL 25mm (0.98in)

POLE 22mm (0.86mm)

SEALER





^{*} Measurements and weights are approximate.

Waste not provided by Nood Co. Colours may vary.

Warranty / Packaging / Maintenance / Assembly Instructions can be found at rear of catalogue.









With its sleek walls and clean-cut edges, the concrete Hoop Basin by Nood Co adds a refined touch to the bathroom.

DIMENSIONS

D400mm x H115mm (D15.7in x H4.5in)*

TOTAL STAND H870mm (H34.2in)*

WEIGHT

10kg (22lb)* TOTAL STAND 20kg (44lb)*

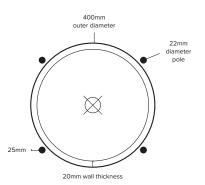
WASTE REQUIRED

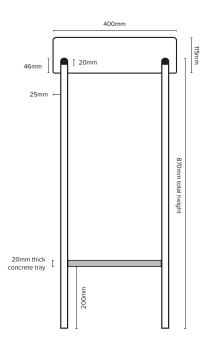
Suits standard 32mm (11/4in)

THICKNESS

20mm (0.78in) POLE 22mm (0.86mm)

SEALER





^{*} Measurements and weights are approximate.

Waste not provided by Nood Co. Colours may vary.

Warranty / Packaging / Maintenance / Assembly Instructions can be found at rear of catalogue.









The Bowl Basin is back with a stunning new outfit. Two tones add a dynamic to your bathroom space like never before seen.

DIMENSIONS

D400mm x H115mm (D15.7in x H4.5in)*

TWO TONE 30mm from bottom edge $^{\text{TOTAL STAND}}$ H870mm (H34.2in)*

WEIGHT

10kg (22lb)* TOTAL STAND 20kg (44lb)*

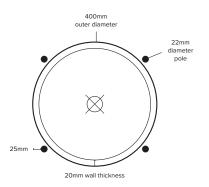
WASTE REQUIRED

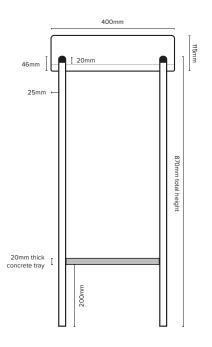
Suits standard 32mm (11/4in)

THICKNESS

20mm (0.78in) POLE 22mm (0.86mm)

SEALER





^{*} Measurements and weights are approximate.

Waste not provided by Nood Co. Colours may vary.

Warranty / Packaging / Maintenance / Assembly Instructions can be found at rear of catalogue.









The Pill Basin is the perfect designer finish for the modern bathroom. With sleek rounded edges and ultra fine concrete walls, this contemporary concrete sink is the showpiece to elevate your space.

DIMENSIONS

L580mm x W380mm x H115mm*

(L22.8in x W14.9in x H4.5in)*

TOTAL STAND H870mm (H34.2in)*

WEIGHT

BASIN 11kg (24lb)*
TOTAL STAND 23kg (50.7lb)*

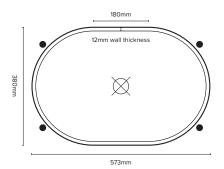
WASTE REQUIRED

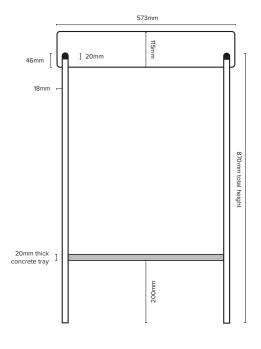
Suits standard 32mm (11/4in)

THICKNESS

BASIN WALL 12mm (0.47in)
POLE 22mm (0.86mm)

SEALER





^{*} Measurements and weights are approximate.

Waste not provided by Nood Co. Colours may vary.

Warranty / Packaging / Maintenance / Assembly Instructions can be found at rear of catalogue.









Offsetting symmetry with smooth, rounded corners, the concrete Cube Basin by Nood Co is the perfect addition to any bathroom space.

DIMENSIONS

BASIN TOP L390mm x W390mm x H115mm

(L15.3in x W15.3in x H4.5in)*

BASIN BASE L350mm x W350mm

(L13.7in x W13.7in)*

TOTAL STAND H870mm (H34.2in)*

WEIGHT

8.6kg (19lb)* TOTAL STAND 21.1kg (46.5lb)*

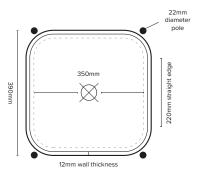
WASTE REQUIRED

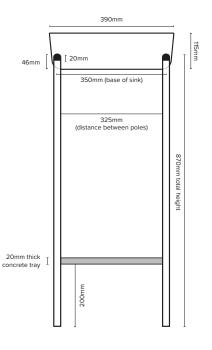
Suits standard 32mm (11/4in)

THICKNESS

BASIN WALL 12mm (0.47in)
POLE 22mm (0.86mm)

SEALER





^{*} Measurements and weights are approximate.

Waste not provided by Nood Co. Colours may vary.

Warranty / Packaging / Maintenance / Assembly Instructions can be found at rear of catalogue.









The Vesl Square concrete basin is the perfect contemporary solution. Smooth, curved corners and ultra fine concrete elevate the space with style.

DIMENSIONS

L400mm x W400mm x H115mm

(L15.7in x W15.7in x H4.5in)*

TOTAL STAND H870mm (H34.2in)*

WEIGHT

10kg (22lb)*

TOTAL STAND 22kg (48.5lb)*

WASTE REQUIRED

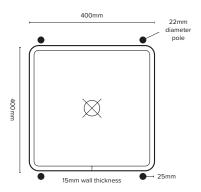
Suits standard 32mm (11/4in)

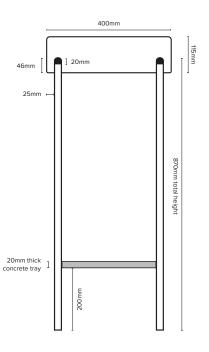
THICKNESS

BASIN WALL 15mm (0.59in)

^{POLE} 22mm (0.86mm)

SEALER





^{*} Measurements and weights are approximate.
Waste not provided by Nood Co. Colours may vary.
Warranty / Packaging / Maintenance / Assembly Instructions
can be found at rear of catalogue.









A favourite at Nood Co, the alluring Prism Basin is a concrete sink featuring an elegant chamfered edge with a breathtaking high strength finish.

DIMENSIONS

L600mm x W400mm x H115mm*

(L23.6in x W15.7in x H4.5in)*

Chamfer L40mm (1.5in)*

Side Wall L70mm (2.7in)*

TOTAL STAND H870mm (H34.2in)*

WEIGHT

BASIN 16kg (35lb)*
TOTAL STAND 32.5kg (71.65lb)*

WASTE REQUIRED

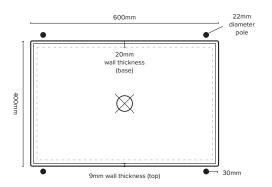
Suits standard 32mm (11/4in)

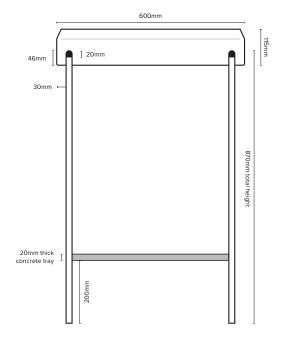
THICKNESS

9mm (0.35in) top, 20mm (0.78in) base

POLE 22mm (0.86mm)

SEALER





^{*} Measurements and weights are approximate.

Waste not provided by Nood Co. Colours may vary.

Warranty / Packaging / Maintenance / Assembly Instructions can be found at rear of catalogue.









The Stepp Basin changes the perception of concrete sink design. Two toned colours and refined edges create a high-end, contemporary offering for bathrooms.

DIMENSIONS

L600mm x W400mm x H115mm*

(L23.6in x W15.7in x H4.5in)*

TOTAL STAND H870mm (H34.2in)*

WEIGHT

^{BASIN} 16kg (35lb)*

TOTAL STAND 32.5kg (71.65lb)*

WASTE REQUIRED

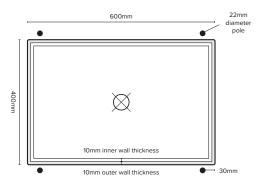
Suits standard 32mm (11/4in)

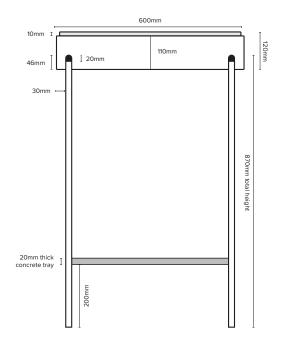
THICKNESS

BASIN WALL 10mm (0.39in) top, 20mm (0.78in) base

^{POLE} 22mm (0.86mm)

SEALER





^{*} Measurements and weights are approximate.
Waste not provided by Nood Co. Colours may vary.
Warranty / Packaging / Maintenance / Assembly Instructions
can be found at rear of catalogue.









With contemporary curves and refined edges, the Vesl Rectangle ushers in a new standard in high strength concrete basins for designers to engage.

DIMENSIONS

L600mm x W400mm x H115mm*

(L23.6in x W15.7in x H4.5in)*

TOTAL STAND H870mm (H34.2in)*

WEIGHT

16kg (35lb)*

TOTAL STAND 32.5kg (71.65lb)*

WASTE REQUIRED

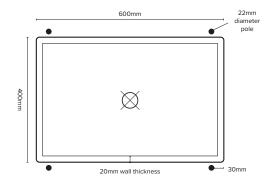
Suits standard 32mm (11/4in)

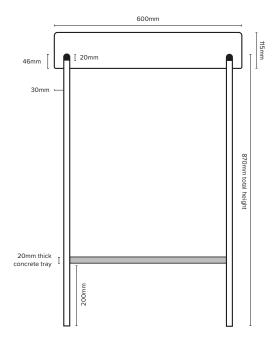
THICKNESS

BASIN WALL 20mm (0.78in)

^{POLE} 22mm (0.86mm)

SEALER





^{*} Measurements and weights are approximate.

Waste not provided by Nood Co. Colours may vary.

Warranty / Packaging / Maintenance / Assembly Instructions can be found at rear of catalogue.









Add form and shape to your aesthetic and pastel to your palette. The structured form of the Box Basin sits beautifully on surface tops throughout your home.

DIMENSIONS

L595mm x W395mm x H115mm*

(L23.4in x W15.5in x H4.5in)*

TOTAL STAND H870mm (H34.2in)*

WEIGHT

BASIN 16kg (35lb)*
TOTAL STAND 32.5kg (71.65lb)*

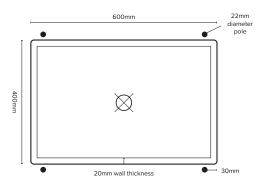
WASTE REQUIRED

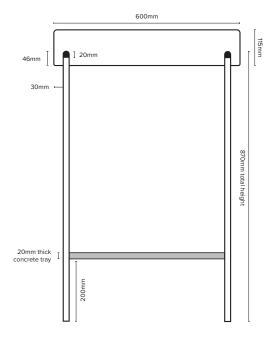
Suits standard 32mm (11/4in)

THICKNESS

20mm (0.78in) POLE 22mm (0.86mm)

SEALER





^{*} Measurements and weights are approximate.

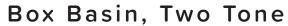
Waste not provided by Nood Co. Colours may vary.

Warranty / Packaging / Maintenance / Assembly Instructions can be found at rear of catalogue.





RECTANGLE







Details

The Box Basin got himself a makeover. Now in gorgeous two tones, prepare to re-think the level of detail possible in your bathroom space.

DIMENSIONS

L595mm x W395mm x H115mm*

(L23.4in x W15.5in x H4.5in)*

TWO TONE H30mm (H1.2in) from bottom*

TOTAL STAND H870mm (H34.2in)*

WEIGHT

16kg (35lb)*

TOTAL STAND 32.5kg (71.65lb)*

WASTE REQUIRED

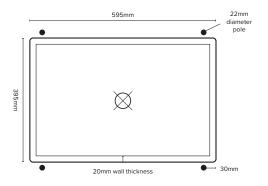
Suits standard 32mm (11/4in)

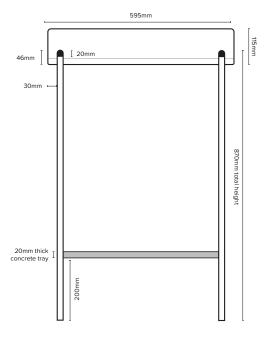
THICKNESS

BASIN WALL 20mm (0.78in)

POLE 22mm (0.86mm)

SEALER





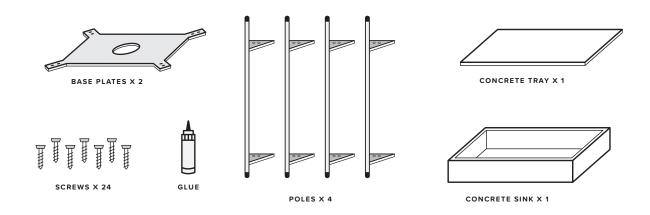
^{*} Measurements and weights are approximate.

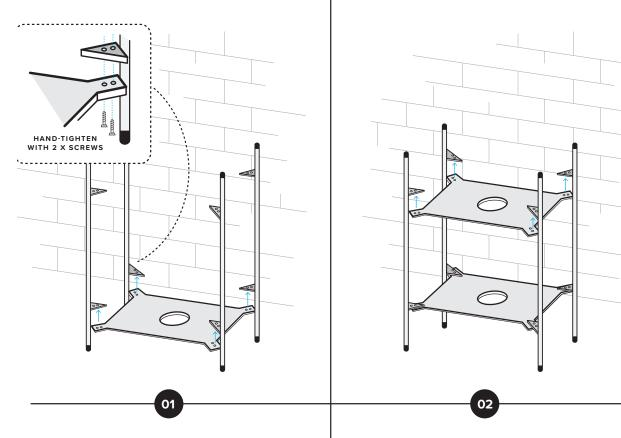
Waste not provided by Nood Co. Colours may vary.

Warranty / Packaging / Maintenance / Assembly Instructions can be found at rear of catalogue.

Assembly

YOUR SINK STAND KIT WILL CONTAIN:





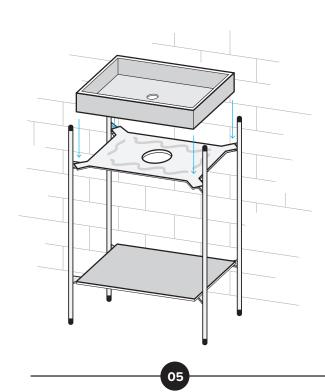
Ensuring base plate is positioned beneath pole tabs, hand tighten each corner with screws to secure position. Allow for some wiggle room. Repeat this process with second base plate. Once screws are hand-tightened, repeat tighten all screws with allen key.



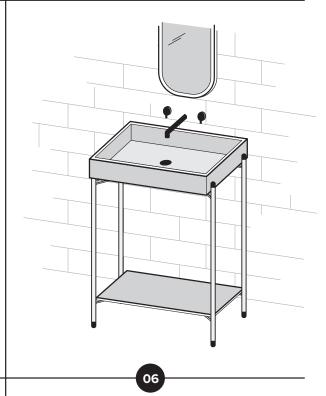
Flip stand so tabs are beneath plates.

Apply glue to bottom base plate.

Carefully place concrete tray onto bottom base plate.



Apply glue to top base plate and carefully place sink on top.



Allow to dry for 12 hours before installing plumbing fixtures. Enjoy.

Colour Range



Concrete, a true picture

Nood Co concrete basins are handmade with the finest concrete and have a high level of water tolerance and stain resistance. Here is a little more about what to expect from your concrete experience.

Concrete is a natural material and hence is subject to natural and human weathering. In response to this Nood Co have added special ingredients into its mix, and deep setting sealer to greatly improve how your basin performs, giving you a long-lasting experience.

For best long term results we suggest you:

- Use the wax provided. Generally you'll notice when the wax has worn away and then is a good time to reapply. Instructions on how to apply the wax are provided with each basin.
- Clean with a soft, microfibre cloth and soapy water. See maintenance for more.
- Clean as you spill. Stains are easily avoided by simply washing and wiping your spills as you go. For more please information see the maintenance section.
- Avoid leaving your basin plugged and filled with water for long periods of time.
- Closely follow the install instructions provided with each Nood package.



Concrete is a beautiful addition to your space, and well worth the small effort required to keep your space looking gorgeous.

For more please contact our friendly team at info@noodco.com.au.

Looking after your Nood basin is super simple, but everyone says that.

SO, WHAT CAN I REALISTICALLY EXPECT FROM MY NOOD BASIN EXPERIENCE?

Our concrete is sealed with a very effective, deep penetrating sealing system to allow a real-world function. With that said, Nood isn't ceramic. It's beautiful concrete and so we have some helpful tips to keep your basin even more beautiful for years to come.

CLEANING

Nood present the most advanced concrete composition on the market, we still encourage you to clean your spills as you go. Simply wash your spills away with soapy water and a soft, microfibre cloth. Please avoid scourers and strong cleaning chemicals.

Please immediately clean strong staining products such as coffee scrubs, acid-based products. Leaving these stains for over 6 hours although unlikely, may mark or etch the concrete.

For more information please check out our maintenance video at **noodco.com.au**.

SCRATCHING / CHIPS

Hey, it happens from time to time.

As your basin ages, it's likely that some minor scratching may have taken place. While this aligns with the natural beauty of concrete it may not always align with the client perception. Nood have colour repair kits ready to send out. They are simple to apply and will allow you to touch up any small imperfections on your basin.

For more information about repairs please email us at info@noodco.com.au.

WATER DROPS IN YOUR BASIN

Water drops are free to dry out in your basin. We've tested it, we've adjusted our concrete to it, and we've made sure this won't be an issue for you. 95% of water drops will dry into your concrete seamlessly. The other 5% will leave a white ring on your basin. In this rare case, simply wipe down with clean water and a microfibre cloth. Nice and easy.

WHAT'S THIS WAXING BUSINESS? SOUNDS LIKE WORK.

Not at all. Each Nood piece is carefully sealed and pre-waxed prior to delivery.

The basins are then packaged and sent out with spare maintenance wax and instructions so you can self-apply as necessary. The wax assists with abrasion and stain resistance. Simply apply more as you see it wear off. It's simple.

To view the wax application video please visit us at **noodco.com.au**.

HOW OFTEN DO I WAX?

Nood have tested it. The average frequency in which you'd need to reapply your wax, given you use your basin for 5 minutes and twice a day, is once every 3 months.

Nood have spare wax for when you require more, and we send out instructions on how to apply the wax with each basin. They are also available on our website.

To view the wax application video please visit us at **noodco.com.au**.

Packaging and Transport

Nood take the most care when it comes to packaging and transport. Each package is carefully wrapped in different grades of foam and boxed firmly with thick cardboard. Each package has flex points to allow for safe international and domestic travel.

Nood offer tracking with each package and a close access of communication. After all, this is your experience that we are excited to be a part of.

Nood Co Concrete Composition

Real beauty is on the inside.

The Nood concrete composition is a complex one. We won't bore you with too many details, but the Nood concrete is made of 8 highly refined components. Each component assists in a specific way, be it improving the concrete strength, the water ratio, mix integrity, water tolerance, colouring, durability and more.

We feel Colonel Sanders pain.

Everything from Nood Co has been a ground up build. From product design to concrete composition, sealing to packaging, every step of the process was dreamt up, tested and approved by Nood Co.

When you buy Nood Co you are purchasing something unique. You are buying the process, the love we willingly commit, so you can experience something with soul.

Aw...



Meet The Team



Matt
PRODUCT DESIGNER &
PROCUREMENT

Matt is Nood's lead product designer, responsible for determining the mood, colour and general vibration for the Nood aesthetic. His design / moral compass is aimed toward originality and genuine connection with the consumer.



Chris
PRODUCT DEVELOPMENT
& HEAD OF MANUFACTURE

Chris is head of product development and manufacture. With an unrivalled understanding of chemical composition and material usage in chemical analysis, mechanical, concrete application, welding, manufacture and assembly, Chris makes it look easy, and it's seriously not.



Joelle FRONT END MANAGER

Joelle is Nood Co's front end manager. Her extensive skill set includes product, graphic and web design, coding and copywriting...the list goes on. Joelle's knowledge of high-end furniture is unrivalled, and she leads a team readied to assist with your order.



Matt MANUFACTURER

MANUFACTURER

Matt co-runs the manufacture floor for Nood Co. Responsible for looking after the finesse of each handmade product, Matt drives our team of makers to ensure each piece of concrete is made with exact, precise love.



Connor

MANUFACTURER

Connor co-runs the manufacture floor at Nood Co HQ. An ever growing platform, Connor ensures the staff training is under constant monitor. With a trained eye for refinement and detail, you can thank Connor for Nood's exponential growth and consistent quality.



Meghan STYLING & PHOTOGRAPHY

Meghan is a highly regarded product stylist and photographer. She is responsible for the Nood Co product styling and shoots. Her storytelling within each shot is breath taking, so if you like what you see, you can thank Meghan.



Claire

GRAPHIC DESIGN &
BRAND DEVELOPMENT

Claire is an award winning graphic artist with a monster catalogue of original art, brand development and insane logo treatments. Her brand development is slick, super on trend and always completely original. A good portion of Nood's energy is Claire.



Renoy

ACCOUNTS

Renoy is the financial and strategic backbone of Nood Co. He directs the Nood management team with a sound understanding of cashflow and company scaling.



Cory

3D MODELLING & CADS

With a Masters qualified in Architecture, Cory aids the Nood design team in shaping up their visions into workable 3D models. Cory has a strong gauge for proportion, aesthetic and structural engineering.



Marc

PHOTOGRAPHY

Marc is a seasoned portrait and product shoot photographer. An important part of our brand is aptly presenting the ideals and culture that our products suggest. Nood doesn't get anymore Marc, and Marc doesn't get anymore Nood.

NOOD CO CONCRETE FURNITURE

E info@noodco.com

+ 61 401 487 654

FB / noodco

IG @ nood_co

ABN 31 166 430 173

ACN 166 430 173

REG 2013

NOODCO.FR NOODCO.COM.AU