







STORE IN THE SMALLEST SPACES!

When folded, the Q50 R is so compact it can be easily stored away in the porch, underneath the stairs or even in the boot of

a car. Thanks to its rear anti-tips, it's easily moveable when standing upwards too.

400 mm

.....

Fed up of clunky powerchairs that take up all the room? Say hello to the **QUICKIE Q50 R.** The premium, space-saving powerchair that folds easily in seconds to the size of a suitcase - ideal for storing neatly away until you get the urge for adventure!

And when you are ready to get out-and-about, the Q50 R packs a performance-punch to knock other folding powerhchairs for six. From a dash around the shops to lengthy countryside exploring, go everywhere you want and more with a whopping **50 km range**, dual suspension and energy-efficient motors. Plus, the Q50 R is solidly built upon **40+ years** of powerchair experience, so you can be confident that it'll keep you safe.

Let's find out how the Q50 R fits into your everyday life.



Scan the QR code with your phone's camera to watch video.

SIMPLY EFFORTLESS FOLDING.

There's no troublesome mechanisms - just flip-up the clip at the back, fold the footplate and push the backrest downwards to fold the Q50 R straight to the floor. You don't even need to remove the battery. How simple is that?



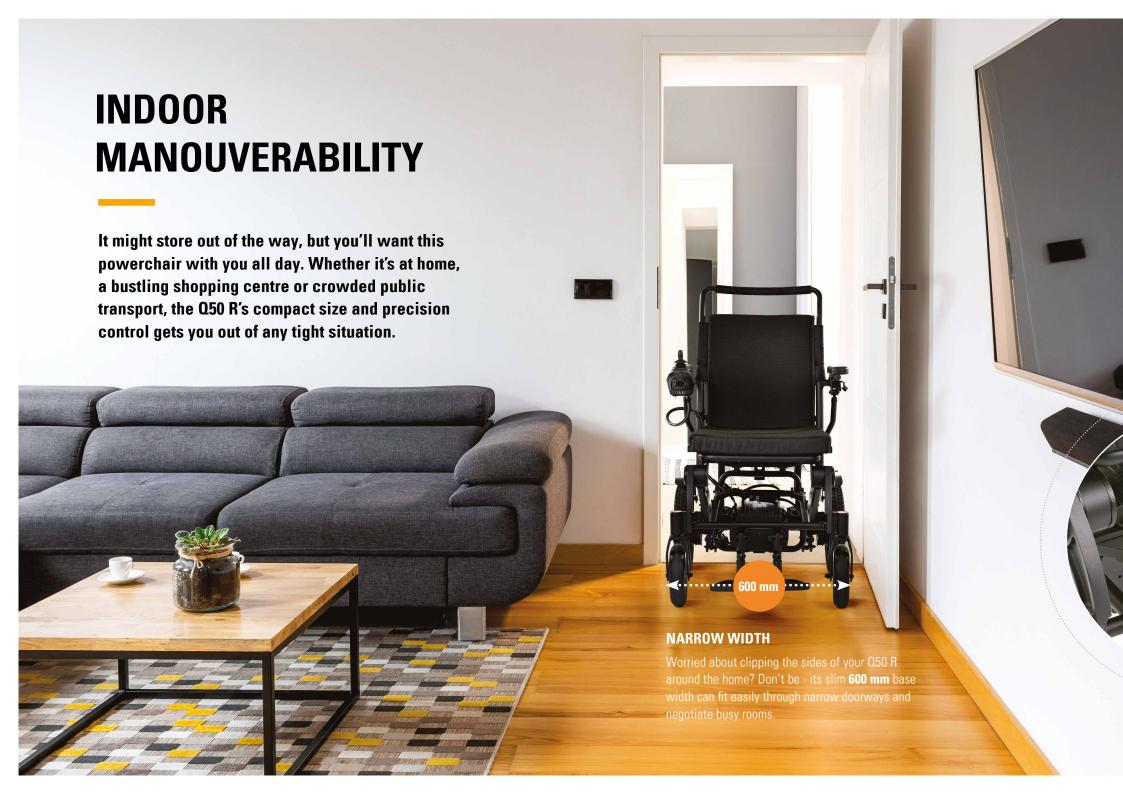


IDEAL FOR CAR HOISTS

Planning a road trip? At **37.5kg**, the Q50 R is ideal for hoisting in-and-out of your car. You can even remove the battery to further reduce its weight down to just **32kg**.



Scan the QR code with your phone's camera to watch video.



EASY TRANSFERS

Easily side transfer in-and-out of your Q50 R by flipping the armrests upwards. The controller also swings outwards, so you can get closer to tables too. Prefer to transfer standing? The centre-mount footrest conveniently flips-upwards, giving you all the space you need.



Scan the QR code with your phone's camera to watch video.







VSI CONTROLLER

To use a powerchair indoors, you need precision-movement. That's why the Q50 R comes with the VSI controller by the world-leading Curtiss-Wright Corporation. Intuitive to use, this established and reliable controller responds precisely to your commands. It also helps you keep track of remaining battery life too.

Unlike a mobility scooter, the Q50 R has a small 1220 mm turning circle, making it ideal for indoor environments. Effortlessly turn in narrow hallways, kitchens and other restricted spaces without the need for complicated manoeuvres.




OUTDOOR PERFORMANCE

Places to go, people to see? The Q50 R gives you more than just space-saving ingenuity. It's also packed with the outdoor features to get you reliably from A to B. So when you want to leave the car at home, you can just un-fold and go.

DUAL SUSPENSION

The Q50 R always has a spring in its step thanks to the front rubber damper and rear shock absorbers. Providing responsive cushioning when driving over bumpy or uneven terrain, it'll reduce the amount of shock and vibration that passes through the powerchair. So you can sit-back, relax and enjoy a smoother ride.



PREMIUM, PROVEN PERFORMANCE.

We've been designing powerchairs for over 40 years, working alongside worldclass manufacturers to deliver solidly-built powerchairs that have the very-best driving performance, motors, range and reliability that others just can't match.

50 mm

KERB CLIMBING

Supplied by Linix (one of the world's leading motor manufacturers), the **200W high efficency motors** provide all the power you need to overcome tricky terrain (including climbing obstacles of up to 50 mm). Highly optimised, they'll also deliver the very-best range from your batteries too.





KM RANGE

Thanks to our optimised motor efficiency, the Q50 R can deliver a whopping 50 km (31 miles) range* from its Lithium Ion battery (and that's from a single charge too).



Because you don't need to remove the battery when folding your Q50 R, it can also be conveniently charged via the socket on the controller.





REMOVABLE, LITHIUM-ION BATTERY

Weighing just 5.5kg, and with its own dedicated charging socket, there's no need to un-pack your Q50 R when running low on charge. Just pop-off the battery and charge separately! It's also removable when folded too.





Scan the QR code with your phone's camera to watch video.

^{*} Range is calculated to ISO standard 7176 part 4 wheelchair energy consumption theoretical range.



Wherever you go, whatever you do, it'll always be in premium comfort thanks to the Q50 R's tension-adjustable seat.



Scan the QR code with your phone camera to watch video.

450 mm 550 mm

HEIGHT-ADJUSTABLE BACKREST

Need higher back support? Simply adjust the backrest between 450 and 550 mm by using the two screws at the back. The foam backrest cover also has the same breathable fabric to keep you cool and dry throughout the day.



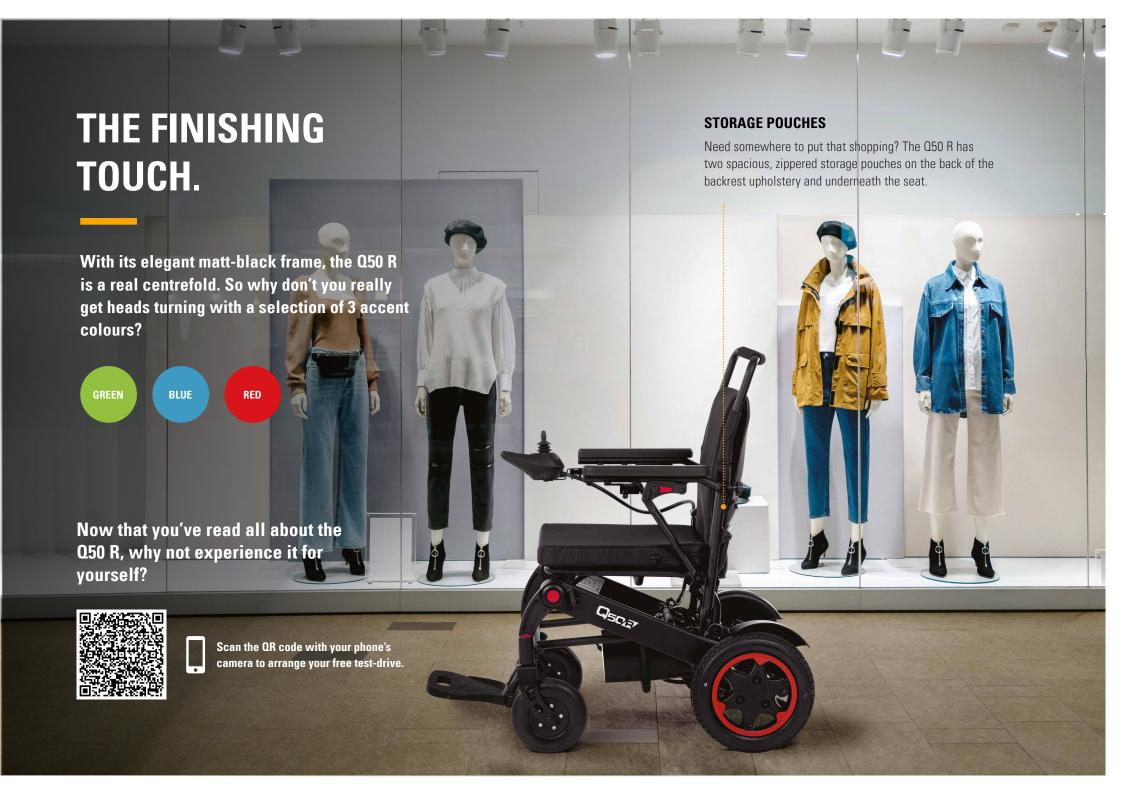
BREATHABLE FOAM CUSHION

The foam cushion doesn't just keep you comfortable, it also has a breathable cover that allows body heat to pass through, keeping you cool and dry on those longer trips.



ADJUSTABLE SEAT SLING

Unlike a solid seat base that you'll find on most folding powerchairs, the Q50 R's seat (and back) have tension adjustable straps. These straps provide extra-give when negotiating bumpy terrain and can be fine-tuned to suit your shape. They also provide better airflow and ventilation as your body's heat can pass completely through.



TECHNICAL DATA

6 km/h	Maximum speed	136 kg	Maximum user weight
30 Ah, Lithium Ion	Batteries	600 mm	Folded width
VSI (Curtiss & Wright)	Electronics	800 mm	Folded length
24 V, 5 Amp	Charger	400 mm	Folded height
2 x 200 Watt	Motors	600 mm	Total width
8 Degrees (dynamic stability)	Maximum safe slope	855-1030 mm	Total length
12" Solid (rear) / 8" Solid (front)	Wheels	905-1005 mm	Total height
Red, green and blue	Accent colours	450-550 mm	Backrest height
37.5 kg (including battery)	Total weight	490 mm (without cushion)	Seat height
5.5 kg	Battery weight	430 mm (cushion width)	Seat width
32 kg	Weight without battery	450 mm (cushion depth)	Seat depth
		280 mm (from the base of the seat)	Armrest height
		50 km (31 miles)*	Range



Sunrise Medical cares about your safety. Please read your owner's manual for safe operating instructions and maintenance guidelines.

* Range is calculated to ISO standard 7176 part 4 wheelchair energy consumption theoretical range.

In line with our policy of continual product improvement, Sunrise Medical reserves the right to make changes at any time, and without notice. For the latest information, please visit www.sunrisemedical.co.uk

If you are visually impaired, this document can be viewed in PDF format at www.sunrisemedical.co.uk



Sunrise Medical Limited

Thorns Road, Brierley Hill, West Midlands, DY5 2LD

Tel.: +44 (0) 845 605 66 88 Fax: +44 (0) 845 605 66 89 E-Mail: enquires@sunmed.co.uk

www.sunrisemedical.co.uk